#### S. B. JAIN INSTITUTE OF TECHNOLOGY, MANAGEMENT & RESEARCH, NAGPUR.



(An Autonomous Institute, Affiliated to RTMNU, Nagpur)

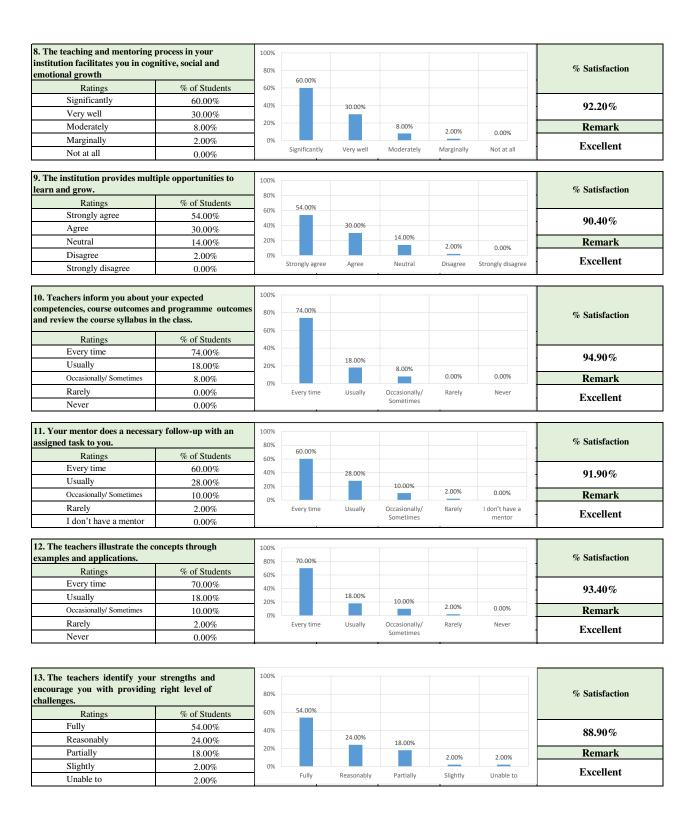
## DEPARTMENT OF ELECTRICAL ENGINEERING Vision: Transform knowledge seekers to globally competent professionals in Electrical Engineering

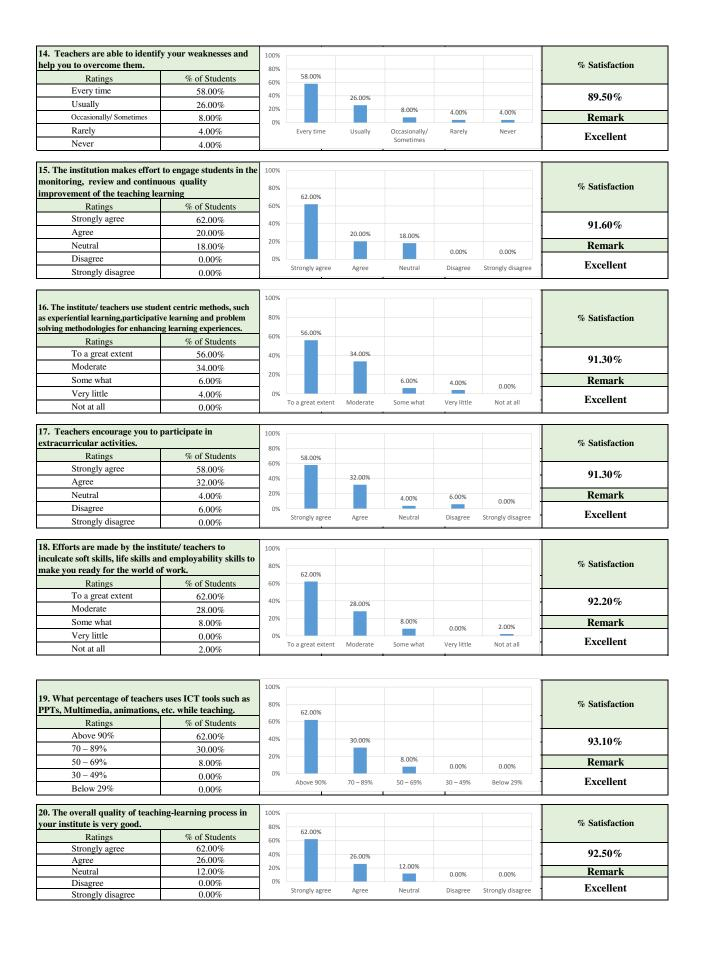


# Student Satisfaction Survey (Session 2021-22 Even Sem) Part-A: Teaching Learning Process

Voor/Comeston IV/VIII		ı aı ı	A. I caciii	ing Leari	ing Froce	:55		
Year/Semester: IV/VIII								
1. How much of the syllabus was co	overed in the class?	80%						% Satisfaction
% of Syllabus	% of Students	60%	58.00%					70 Suusiucusii
85 to 100%	58.00%	40%		34.00%				91.60%
70 to 84%	34.00%	20%						<b>71.00</b> / <i>l</i>
55 to 69%	2.00%	0%			2.00%	6.00%	0.00%	Remark
30 to 54%	6.00%	0/6	85 to 100%	70 to 84%	55 to 69%	30 to 54%	Below 30%	Excellent
Below 30%	0.00%							Excelent
2. How well did the teachers prepa	re for the classes?	100%						
Ratings	% of Students	80%						% Satisfaction
Thoroughly	50.00%	60%	50.00%	44.00%				0.1 < 0.51
Satisfactorily	44.00%	40%						91.60%
Poorly	6.00%	20%			6.00%	0.00%	0.00%	Remark
Indifferently	0.00%	0%	Thoroughly	Satisfactorily	Poorly	Indifferently	Won't teach at	
Won't teach at all	0.00%	1	o. Juginy	Sausiactority	. Jonly	acrently	all	Excellent
on t touch at an	0.0070				•	•		
3. How well were the teachers able	to communicate?	100%						% Satisfaction
Ratings	% of Students	80%	58.00%				1	% Saustaction
Always effective	58.00%	60%	36.00%	34.00%			<del>                                     </del>	91.90%
Sometimes effective	34.00%	40%		34.00%				91.90%
Just satisfactorily	6.00%	20%			6.00%	0.00%	2.00%	Remark
Generally ineffective	0.00%	0%	Always effective	Sometimes	Just satisfactorily	Generally	Very poor	F. 11 4
Very poor	2.00%	1		effective		ineffective	1	Excellent
lescribed as Ratings	% of Students	80%	FC 000/					% Satisfaction
		60%	56.00%					
Excellent	56.00%	40%		28.00%				91.00%
Very good	28.00%	20%		20.00%	16.00%		_	D1
Good	16.00%	4				0.00%	0.00%	Remark
Fair	0.00%	0%	Excellent	Very good	Good	Fair	Poor	Excellent
Poor	0.00%		-			-		
5. Fairness of the internal evalueachers.	ation process by the	100%						% Satisfaction
Ratings	% of Students	80%	66.00%				1	/ Substiction
Always fair	66.00%	60%					<del> </del>	04.70
Usually fair	26.00%	40%		26.00%				93.70%
Sometimes unfair	8.00%	20%			8.00%	0.00%	0.00%	Remark
Usually unfair	0.00%	0%	Always fair	Usually fair	Sometimes	Usually unfair	Unfair	
Unfair	0.00%	1	- 1= -=		unfair	,	1	Excellent
	0.0076	1				•		
. Was your performance in assou?	signments discussed with	100%						% Satisfaction
Ratings	% of Students	60%	66.00%					
Every time	66.00%	40%		28.00%				93.70%
Usually	28.00%	20%		28.00%				93./0%
Occasionally/ Sometimes	4.00%	0%			4.00%	2.00%	0.00%	Remark
Rarely	2.00%	U%	Every time	Usually	Occasionally/	Rarely	Never	Ell4
Never	0.00%				Sometimes			Excellent

7. The institute takes active inte internship, field visit opportuni	100%						% Satisfaction	
Ratings	% of Students		66.00%					
Regularly	66.00%	60%						93.10%
Often	26.00%	40%		26.00%				93.10%
Sometimes	4.00%	20%			4.00%	4.00%	0.00%	Remark
Rarely	4.00%	0%			_	_	0.00%	Excellent
Never	0.00%		Regularly	Often	Sometimes	Rarely	Never	Excellent





#### S. B. JAIN INSTITUTE OF TECHNOLOGY, MANAGEMENT & RESEARCH, NAGPUR.



(An Autonomous Institute, Affiliated to RTMNU, Nagpur)

#### DEPARTMENT OF ELECTRICAL ENGINEERING



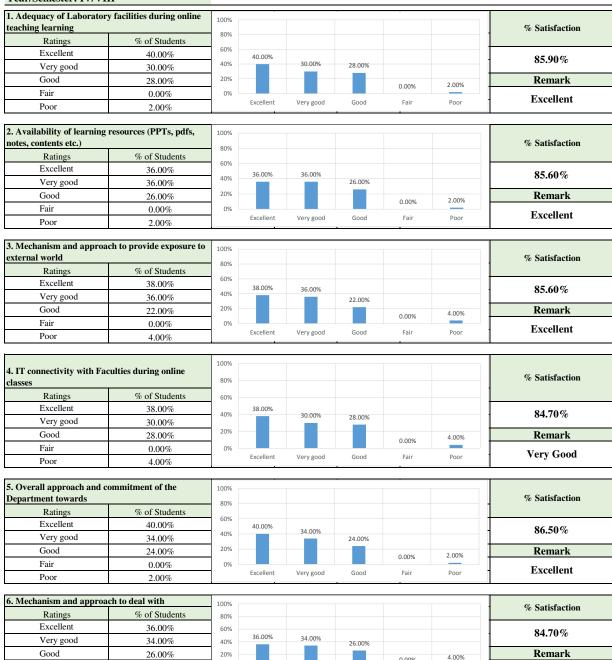
Vision: Transform knowledge seekers to globally competent professionals in Electrical Engineering

#### **Student Satisfaction Survey (Session 2021-22 Even Sem)** Part-B: Institutional Facilities and Support

Year/Semester: IV/VIII

Fair

Poor



Students Guidance and 1	mentoring facilities	100%						% Satisfaction
Ratings	% of Students	80%						
Excellent	38.00%	60%	38.00%	25 224				86.20%
Very good	36.00%	40%	38.00%	36.00%	24.00%			00.20 %
Good	24.00%	20%				0.00%	2.00%	Remark
Fair	0.00%	0%				0.00%	2.00%	Excellent
Poor	2.00%		Excellent	Very good	Good	Fair	Poor	Excellent

0%

Excellent

0.00%

4.00%

4.00%

Poor

Very Good

0.00%

Good

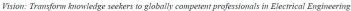
e of modern tools an	d methods	100%						% Satisfaction
Ratings	% of Students	80%						% Satisfaction
Excellent	36.00%	60%						84.70%
Very good	34.00%	40%	36.00%	34.00%	26.00%			J-1.70 /0
Good	26.00%	20%				0.00%	4.00%	Remark
Fair	0.00%	0%						Very Good
Poor	4.00%		Excellent	Very good	Good	Fair	Poor	very Good

ran	0.00%	0%						Very Good
Poor	4.00%		Excellent	Very good	Good	Fair	Poor	very Good
9. Library Facility		100%						% Satisfaction
Ratings	% of Students	80%						70 Satisfaction
Excellent	40.00%	60%	40.00%					84.70%
Very good	30.00%	40%	40.00%	30.00%	24.00%			04.7070
Good	24.00%	20%				0.00%	6.00%	Remark
Fair	0.00%	0%						Very Good
Poor	6.00%		Excellent	Very good	Good	Fair	Poor	very Good

## S. B. JAIN INSTITUTE OF TECHNOLOGY, MANAGEMENT & RESEARCH, NAGPUR.

(An Autonomous Institute, Affiliated to RTMNU, Nagpur)



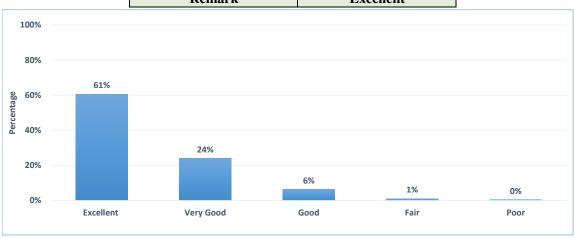


## **Student Satisfaction Survey** Session 2021-22 (Even Semester)

Year/Semester: IV/VIII

### **Part-A: Teaching Learning Process**

Over all % Satsifaction	91.99%
Remark	Excellent



## Part-B: Institutional Facilities and Support

Over all % Satsifaction	85.40%
Remark	Excellent

